FOUNDATIONS OF PRACTICE IN COMMUNITY DEVELOPMENT

LEVEL

Understanding Communities and Their Dynamics

Community Demographics Don Albrecht FOUNDATIONS OF PRACTICE IN COMMUNITY DEVELOPMENT

LEVEL 1 Understanding Communities and Their Dynamics

Demography is Destiny

Population trends reveal a great deal about community health and vitality

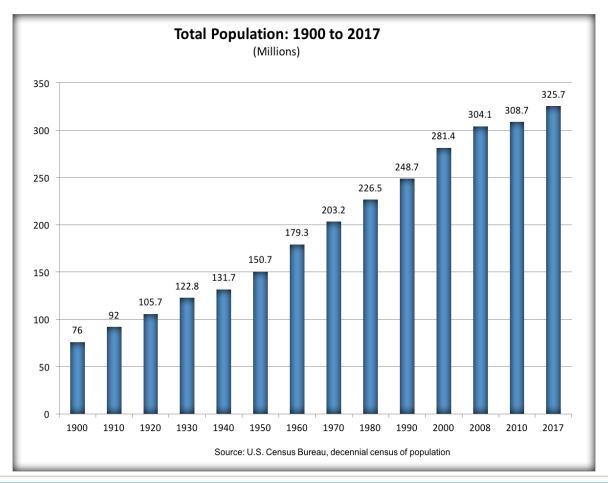
- Population Growth
 - Most residents have good employment and enjoy living in the community
- Population Decline
 - Tells us the opposite
- Characteristics of the Population
 - Tells us who our clients are and how this will change the future

IN COMMUNITY DEVELOPMENT

LEVEL

1 Understanding Communities and Their Dynamics

Overall Population Trends

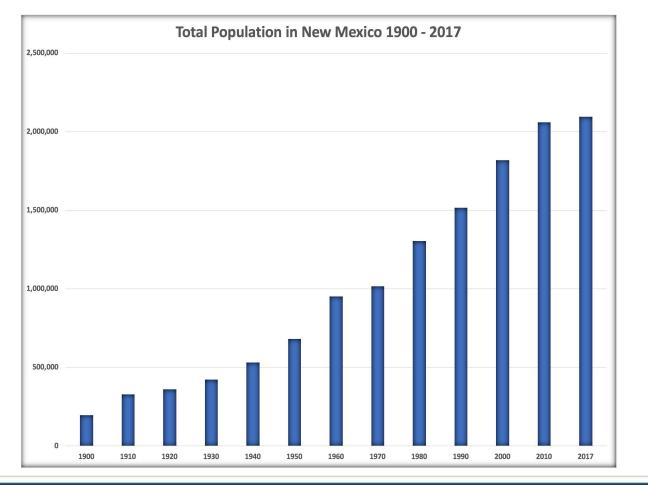


IN COMMUNITY DEVELOPMENT

LEVEL

1 Understanding Communities and Their Dynamics

New Mexico Population Trends

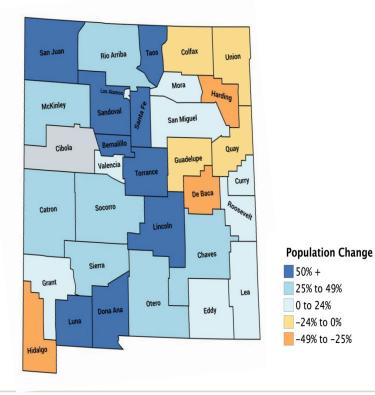


IN COMMUNITY DEVELOPMENT

LEVEL 1 Understanding Communities and Their Dynamics

New Mexico Population Trends

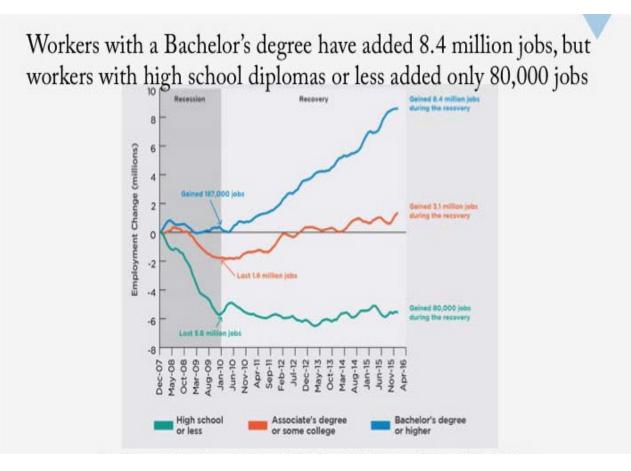
Population Change for Metropolitan and Nonmetropolitan Counties in New Mexico 1980 - 2017



FOUNDATIONS OF PRACTICE IN COMMUNITY DEVELOPMENT

LEVEL 1 Understanding Communities and Their Dynamics

New Mexico Population Trends



LEVEL 1 Understanding Communities and Their Dynamics

AUTOMATED WORKFORCE

Humans will be replaced by automated machines and technology to complete many jobs that require repetitive actions.

Any job that is repetitive will be replaced by a machine.

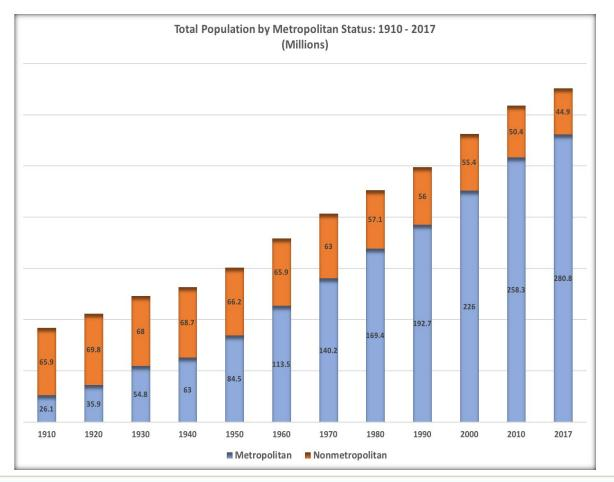
Retail Trade is Next



- Metropolitan vs. Nonmetropolitan
- Age
- Race/Ethnicity
- Household Structure

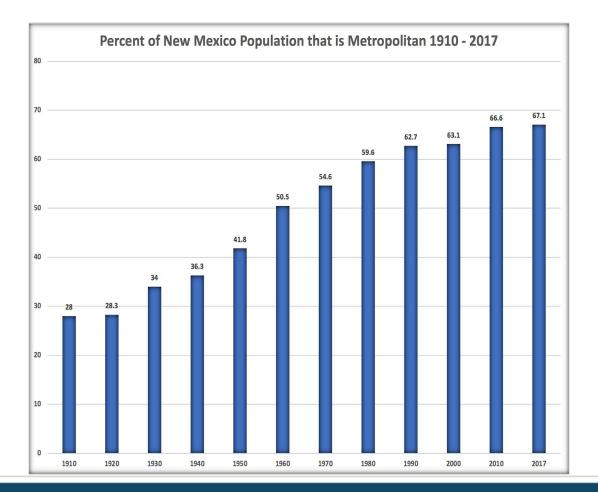
IN COMMUNITY DEVELOPMENT

LEVEL 1 Understanding Communities and Their Dynamics



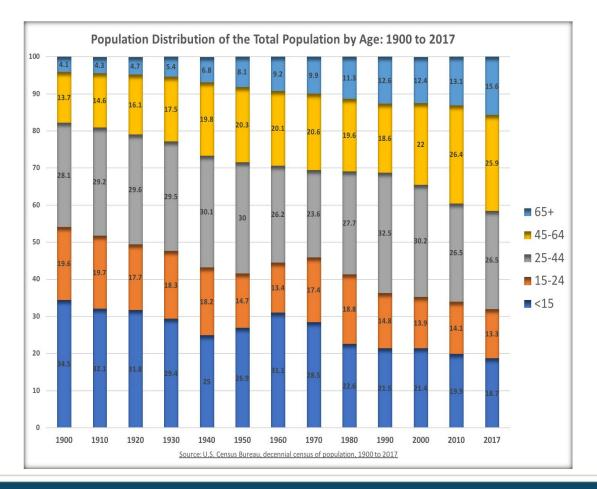
IN COMMUNITY DEVELOPMENT

LEVEL 1 Understanding Communities and Their Dynamics

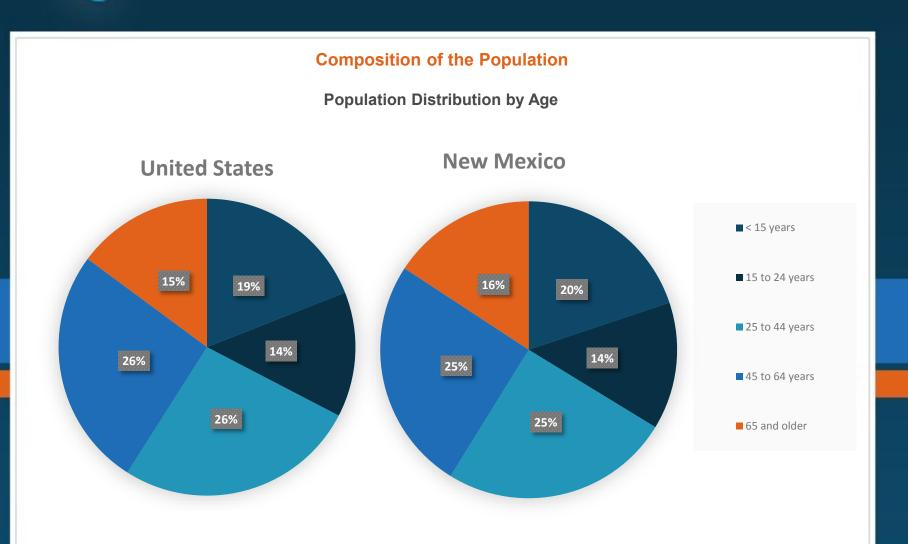


IN COMMUNITY DEVELOPMENT

LEVEL 1 Understanding Communities and Their Dynamics

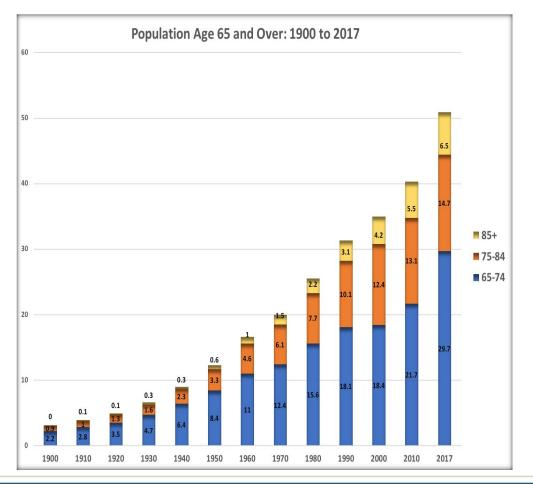


IN COMMUNITY DEVELOPMENT



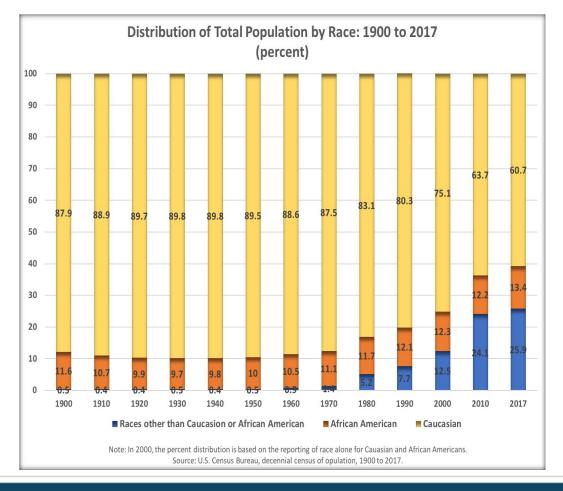
IN COMMUNITY DEVELOPMENT

LEVEL 1 Understanding Communities and Their Dynamics



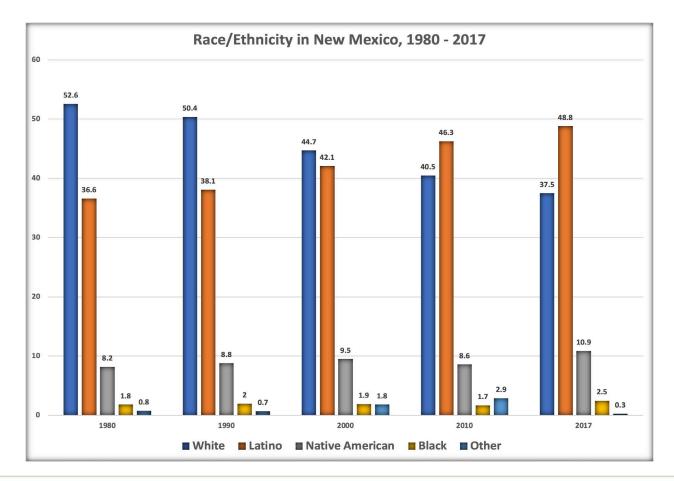
IN COMMUNITY DEVELOPMENT

LEVEL 1 Understanding Communities and Their Dynamics



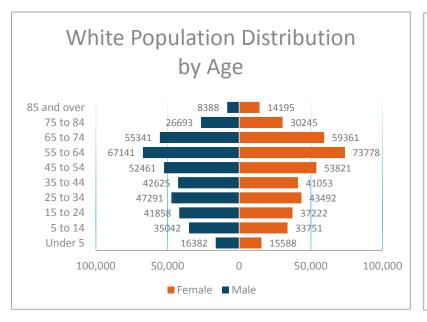
IN COMMUNITY DEVELOPMENT

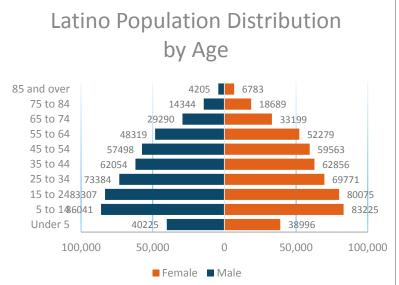
LEVEL 1 Understanding Communities and Their Dynamics



IN COMMUNITY DEVELOPMENT

LEVEL 1 Understanding Communities and Their Dynamics





IN COMMUNITY DEVELOPMENT

LEVEL 1 Understanding Communities and Their Dynamics

Composition of the Population Population Distribution by Age and Race 10988 85 and over 22583 75 to 84 56938 33033 114702 65 to 74 62489 55 to 64 140919 100598 106282 117061 45 to 54 124910 35 to 44 83678 25 to 34 90783 143155 120529 15 to 24 163382 5 to 14 119792 169266 Under 5 55813 79221 200,000 150,000 50,000 100,000 100,000 50,000 0 150,000 200,000

Latino Total White Total



In 2016 and 2017, the White population in the

United States declined.



IN COMMUNITY DEVELOPMENT

LEVEL 1 Understanding Communities and Their Dynamics

Overall Population Trends

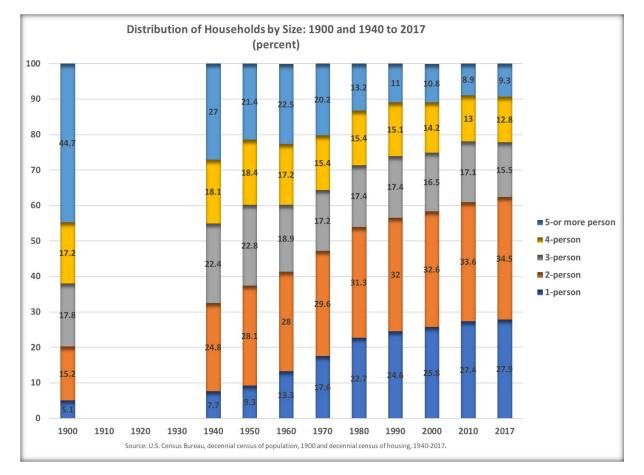
	2016		2030		2060		Change	
	Number	Percent	Number	Percent	Number	Percent	Number	Percent
Total	323,128	100	354,840	100	403,697	100	80,569	24.9
Non-Hispanic White	197,970	61.3	197,888	55.8	178,884	44.3	-19,086	-9.6
Black	43,001	13.3	48,934	13.8	60,471	15	17,470	40.6
Asian	18,319	5.7	24,382	6.9	36,778	9.1	18,459	100.8
Hispanic	57,470	17.8	74,751	21.1	111,022	27.5	53,552	93.2
Other (Including 2 or More Races)	6,368	1.9	8,885	2.4	16,542	4.1	10,174	159.8

IN COMMUNITY DEVELOPMENT

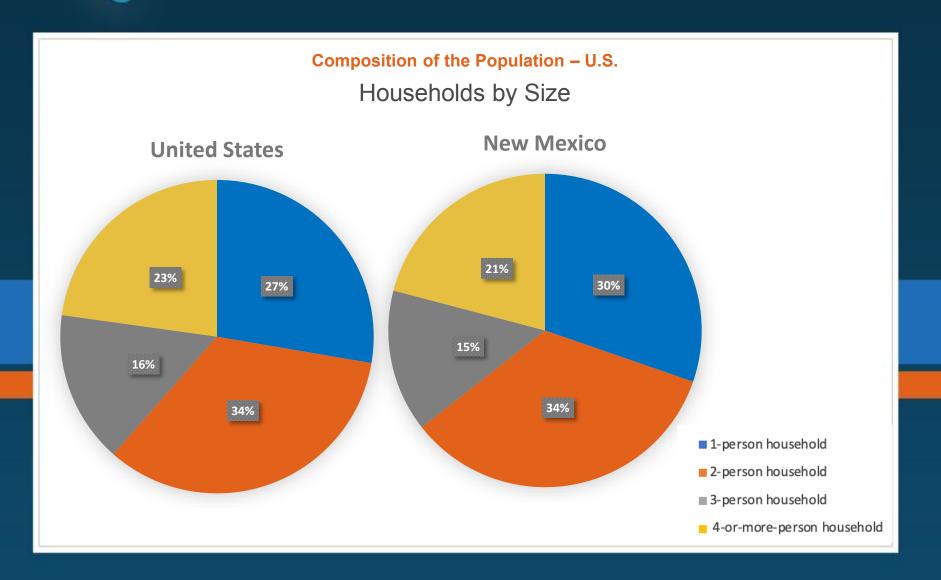
LEVEL

Understanding Communities and Their Dynamics

Composition of the Population – U.S.



IN COMMUNITY DEVELOPMENT

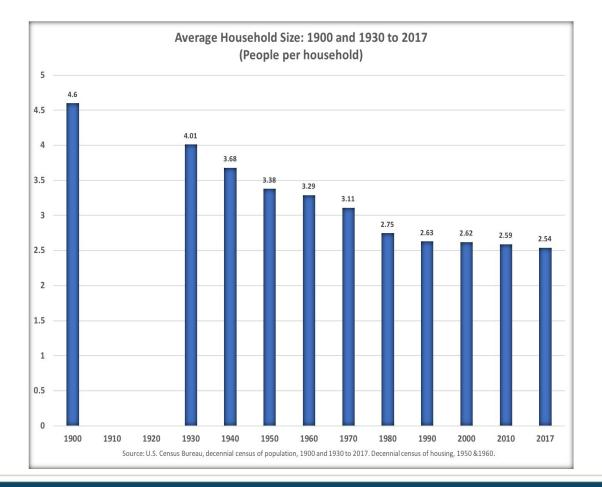


IN COMMUNITY DEVELOPMENT

LEVEL

1 Understanding Communities and Their Dynamics

Composition of the Population - U.S.

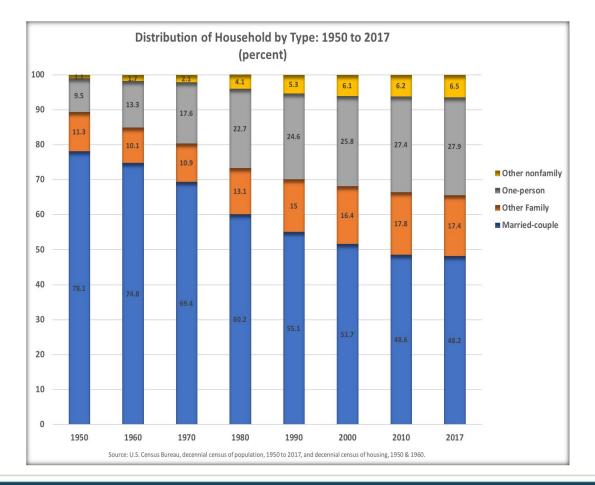


IN COMMUNITY DEVELOPMENT

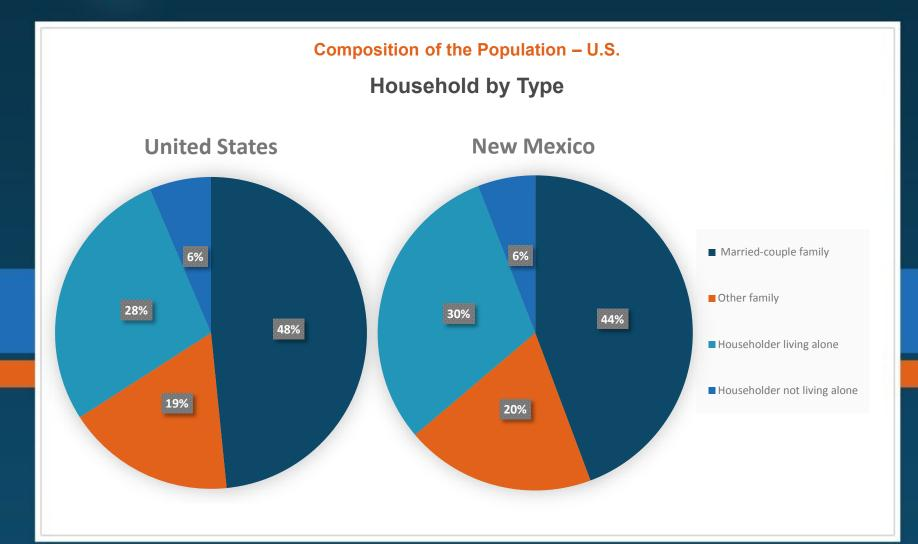
LEVEL

1 Understanding Communities and Their Dynamics

Composition of the Population – U.S.



IN COMMUNITY DEVELOPMENT



IN COMMUNITY DEVELOPMENT

LEVEL 1 Understanding Communities and Their Dynamics

Contact Information

Don E. Albrecht

Director Western Rural Development Center Utah State University 4880 Old Main Hill Logan UT 84322-4880

435.797.9731 don.albrecht@usu.edu wrdc.usu.edu



Connect

Visit our website wrdc.usu.edu for:


- Calendar of events
- Publications
- Programs



A proud contributor to the New Mexico Foundations of Practice



IN COMMUNITY DEVELOPMENT



FOUNDATIONS OF PRACTICE IN COMMUNITY DEVELOPMENT

LEVEL

Understanding Communities and Their Dynamics


Community Demographics Don Albrecht

IN COMMUNITY DEVELOPMENT

LEVEL

1 Understanding Communities and Their Dynamics

Overall Population Trends

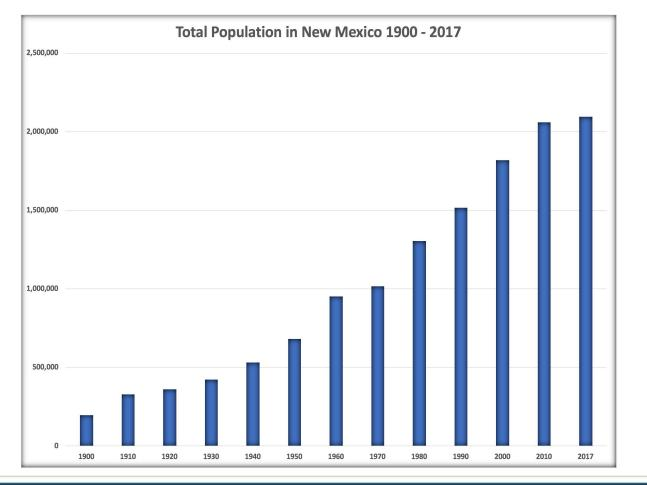


IN COMMUNITY DEVELOPMENT


LEVEL

1 Understanding Communities and Their Dynamics

New Mexico Population Trends




IN COMMUNITY DEVELOPMENT




IN COMMUNITY DEVELOPMENT

LEVEL 1 Understanding Communities and Their Dynamics




IN COMMUNITY DEVELOPMENT

LEVEL 1 Understanding Communities and Their Dynamics



IN COMMUNITY DEVELOPMENT



IN COMMUNITY DEVELOPMENT

